

Fractions and Decimals



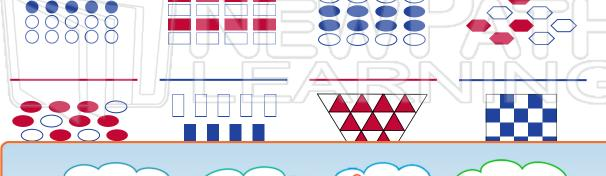
Name _____ Date ____

Look at each group. Write how much of each group is shaded. Is it less than 1/2, 1/2, or more than 1/2?



Is it shaded

less than $\frac{1}{2}$ $\frac{1}{2}$ more than $\frac{1}{2}$





PREVIEW

Please <u>Sign In</u> or <u>Sign Up</u> to download the printable version of this worksheet

| ¹ / ₂ of 14 is | ½ of 30 is | |
|---|---|--------------------------------|
| 1/2 of 18 is | 1/2 of 40 is | |
| 1/2 of 10 is | 1/2 of 50 is | $\frac{1}{2}$ of 24 is |
| 1 of 32 is | 1/2 of 16 is | $\frac{1}{2}$ of 100 is |
| ¹ / ₂ of 60 is | ¹ / ₂ of 90 is | $\frac{1}{2}$ of 28 is |
| 1 of 80 is | 1 of 70 is | 1 of 38 is |



Fractions and Decimals - Answer Key



Name _____ Date _____

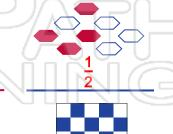
Look at each group. Write how much of each group is shaded. Is it less than 1/2, 1/2, or more than 1/2?



Is it shaded

less than $\frac{1}{2}$ $\frac{1}{2}$ more than $\frac{1}{2}$





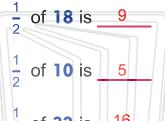


PREVIEW

Please <u>Sign In</u> or <u>Sign Up</u> to download the printable version of this worksheet

$$\frac{1}{2}$$
 of **14** is $\frac{7}{2}$

$$\frac{1}{2}$$
 of **30** is ____15





$$\frac{1}{2}$$
 of **32** is $\frac{16}{2}$

$$\frac{1}{2}$$
 of **100** is $\frac{50}{2}$

$$\frac{1}{2}$$
 of **60** is $\frac{30}{2}$

$$\frac{1}{2}$$
 of **90** is 45

$$\frac{1}{2}$$
 of **28** is _____14

$$\frac{1}{2}$$
 of **80** is $\frac{40}{2}$

$$\frac{1}{2}$$
 of **70** is $\frac{35}{2}$

$$\frac{1}{2}$$
 of **38** is $\frac{19}{2}$